EPJS

IMPACT D 10 HS | IMPACT D 10 HS II

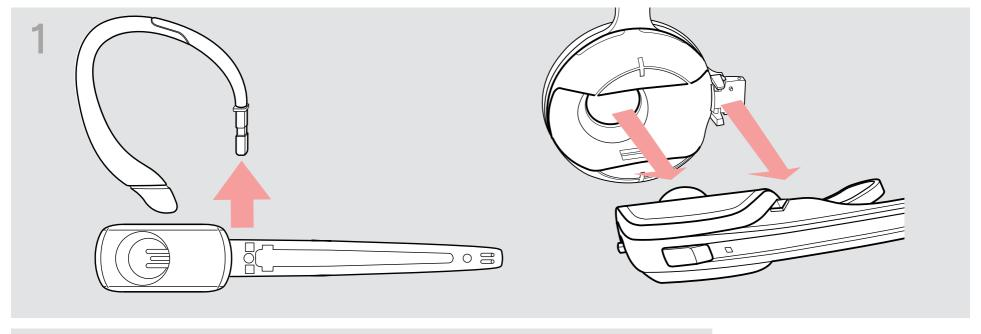
Battery Removal Guide

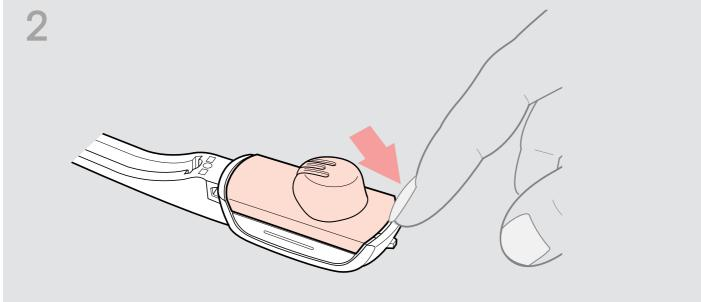


DSEA A/S

Kongebakken 9, DK-2765 Smørum, Denmark www.eposaudio.com Publ. 12/21, AO1

Battery Removal Guide

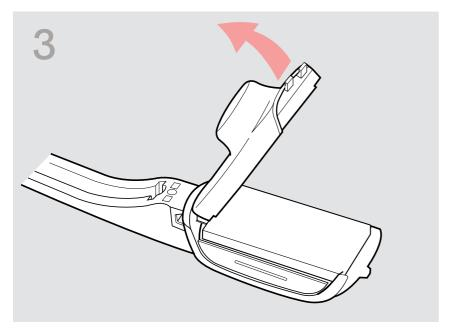


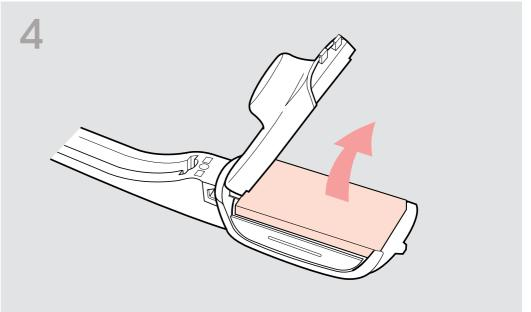


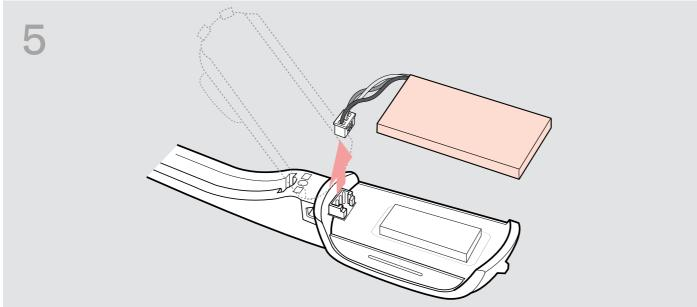
- 1. Remove the ear hook or the headband.
- 2. Open the battery compartment.



Battery Removal Guide







- 3. Move the battery compartment cover in the direction of the arrow until you overcome a slight resistance.
- 4. Lift the rechargeable battery.
- 5. Unplug the connector and remove the rechargeable battery.

