EPJS

ADAPT 600 Series Battery Removal Guide

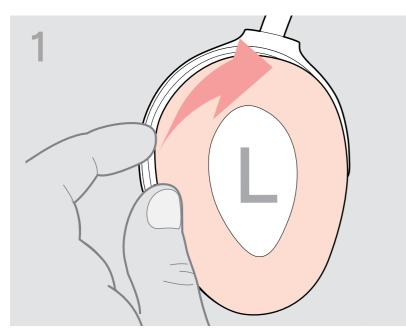


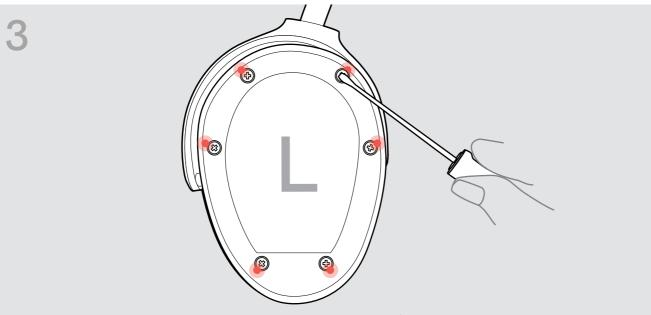
DSEA A/S

Kongebakken 9, DK-2765 Smørum, Denmark www.eposaudio.com Publ. 04/22, A02

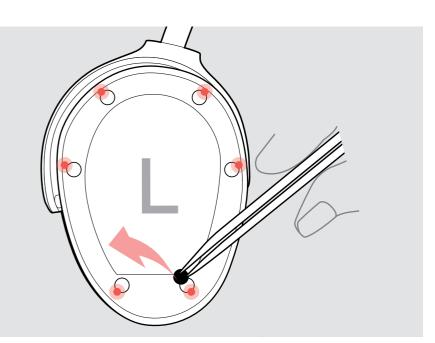
THE POWER OF AUDIO

Battery Removal Guide





2

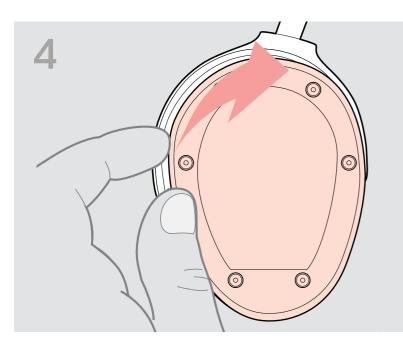


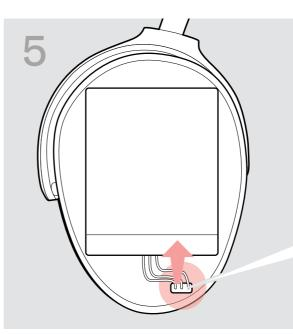
- 1. Grab under the ring of the left ear pad (L marking) and pull it off the ear cup hooks.
- 2. Remove the stickers that cover the screws e.g. with a pair of tweezers.
- 3. Remove the 6 screws with a screwdriver.

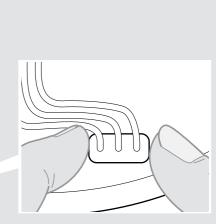
EP3S

6

Battery Removal Guide







- 4. Lift the cover.
- 5. Unplug the connector of the rechargeable battery.
- 6. Remove the rechargeable battery.

